

Chemical Science International Journal

Volume 33, Issue 4, Page 45-53, 2024; Article no.CSIJ.119733 ISSN: 2456-706X (Past name: American Chemical Science Journal, Past ISSN: 2249-0205)

Synthesis, Characterization and Evaluation of Antibacterial activity of Amine-Boranes

S. Venkatesan Jayakumar^{a*}

^a Department of Chemistry, SVIS, Shri Vaishnav Vidyapeeth Vishwavidyalaya, Indore-453111, Madhya Pradesh, India.

Author's contribution

The sole author designed, analysed, interpreted and prepared the manuscript.

Article Information

DOI: https://doi.org/10.9734/CSJI/2024/v33i4905

Open Peer Review History:

This journal follows the Advanced Open Peer Review policy. Identity of the Reviewers, Editor(s) and additional Reviewers, peer review comments, different versions of the manuscript, comments of the editors, etc are available here: https://www.sdiarticle5.com/review-history/119733

> Received: 07/05/2024 Accepted: 09/07/2024 Published: 16/07/2024

Original Research Article

ABSTRACT

Amine-Boranes (AB) are an elite class of reagent and belongs to the Borane-Lewis family, has found extensive use in chemical synthesis. Interesting aspect of AB reagents are to display chemo selectivity among the functional groups. The present investigation highlights on the innovative, green synthesis and characterization of the three of unique AB complexes, including triethylamine-borane (aliphatic), aniline-borane (aromatic), and (aromatic substituted) N,N-dimethylaniline-borane (DMAB) under an open air condition. The ¹¹B NMR technique was used to characterize the synthesized AB reagents. The chemical shift values obtained were in accordance with the results of previous research studies, and it's interesting to note that there is a difference in ¹¹B-NMR chemical shift values between the borane complexes of aromatic and aliphatic amines. The antibacterial efficacy of three AB reagents has been stated for the first instance by using disc diffusion method against four bacterial strains: *Escherichia coli, Salmonella typhimurium, Pseudomonas aeruginosa*, and *Staphylococcus aureus*. When compared to other AB complexes, the DMAB reagent demonstrated significant antibacterial properties against the four different bacterial species.

Cite as: Jayakumar, S. Venkatesan. 2024. "Synthesis, Characterization and Evaluation of Antibacterial Activity of Amine-Boranes". Chemical Science International Journal 33 (4):45-53. https://doi.org/10.9734/CSJI/2024/v33i4905.

^{*}Corresponding author: E-mail: svjayakumar@svvv.edu.in;

Keywords: Amine-Borane; ¹¹B-NMR; P. aeruginosa; S. typhimurium; S. aureus; E. coli.

1. INTRODUCTION

Despite the fact that AB reagents have been known for an extended period and have been thoroughly investigated, they are less useful for the synthetic processes due to their stability and inertness. Rather than AB complexes prefer to react with nucleophilic sites and other reagents [1-6]. Without a doubt, they might serve as substitutes for frequently used borane reagents, and in comparison, to other electrophilic boron reagents, the majority of the complexes demonstrate stability, inertness, and slow reactivity has been documented by various researchers [7-9] and the multitude applications of AB complexes are displayed (Fig. 1 Multitude applications of AB complexes).

When it comes to organic synthesis, AB reagents following benefits over have the other electrophilic boron reagents: 1. They are easy to work with and favourable to handle; 2. They exhibit chemo- and regio-selectivity; 3. They are stable and interdependent [10-12]. Dimethylamine-Borane and Morpholine-Borane complexes are frequently employed as reducing agents in the electronics sector for the fabrication of circuit boards and electroplating applications due to their solubility and mild reducing capabilities [13]. In accordance with the recent study reports, transition metal catalysts are currently applied in an attempt to enhance their reactivity in hydrogenation reactions [14-17].

In the study by PV Ramachandran *et al* (2020), the AB reagents have a dual function in direct amidation, whereby they may activate both aromatic and aliphatic carboxylic acids and then deliver amines to produce corresponding functionalized amides with a yield of 99%. The utilization of these AB complexes was reported in hydrogen storage fuel cells, due to its stability and high gravimetric content of hydrogen [18-19].

The reducing ability of AB reagents can be affected by the steric effects and electronic characteristics of the groups bonded to the nitrogen atom. The incorporation of acetic acid, mineral acid, Lewis acid, and high reaction temperature is necessary to activate the stable AB complexes such as Trimethylamine-borane, Pyridine-borane [20-21].

The nature of bond present in AB's is coordinate bond which is semi-dative polar bond as shown in the Fig. 2. The reactivity of AB complexes depends on the nature and bond strength of N-B bond. If AB is less stable then it is less reactive, inert and easy to prepare. The reverse is true if the AB adduct is unstable and difficult to prepare.

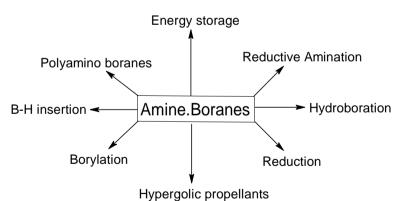


Fig. 1. Multitude applications of Amine.Borane complexes (Kulkarni & Ramachandran, 2017)

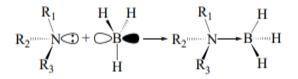


Fig. 2. Dative bond formation in an Amine-Borane complex (Kulkarni & Ramachandran, 2017)

In the previous research studies, we select a moderately reactive DMAB reagent, microwave irradiation and ultrasound sonication techniques were chosen for activating the AB complex in situ. The ease of recovery of the amine after the reaction and the possibility of recycling it make the AB as environmentally friendly reagents of choice. We first reported the preparation, properties and synthetic utility of DMAB (N,Ndimethyl aniline.borane) under microwave and ultrasound conditions [22-26]. It is evident by just examining the different synthetic approaches, how AB complexes have remained relevant and significant ever since they were discovered. A thorough review of the literature revealed that interest in these important compounds is expanding at an exponential rate [27, 28]. Despite being aware that there have been several well-documented methods used to synthesize AB complexes, the author devised an ecofriendly and viable synthetic procedure employing sodium borohydride and a chloroformwater system in conjunction with phase transfer catalyst. The approach used in this methodology generates borane gas in situ by reacting sodium borohydride with water, and the resultant AB complex is subsequently dissolved in chloroform.

2. MATERIALS AND METHODS

2.1 Experimental Work

The chemicals used for the experiment are purchased from Fluka and Aldrich and the technical bulletin procedure of Sigma-Aldrich is followed to handle the air-sensitive reagents [29]. Liquid substrates and solvents were distilled prior to use. NMR spectra for product were recorded on Bruker AVANCE spectrometer, 400 MHz for ¹¹B NMR. The Perkin-Elmer equipment is used to record the infrared spectra of AB complex. Solvents used to dissolve the products are CDCl₃, CD₃OD and DMSO and the chemical shift values were referenced to TMS and coupling constants were calculated in hertz (Hz).

2.2 Test Microorganisms

The strains of bacteria that were employed were Pseudomonas aeruginosa, Staphylococcus Escherichia coli. Salmonella aureus, and typhimurium. Gentamicin was used as a positive control in the antimicrobial analysis utilising the antibiotics disc. The pathogenic strains were collected from the Department of Microbiology, Devi Ahilya Vishwavidyalaya (DAVV), Indore, MP. The bacteria were kept on nutrient agar slants at 4°C and cultivated in nutrient agar medium.

2.3 Processes Involved in Synthesising AB Reagents

The novel method is used for preparing the DMAB reagent is as follows, taking 3.80 ml of N.N-dimethyl aniline (0.03 moles) and adding it to a 100 ml two-necked RB flask in addition to 15 ml of chloroform, 10 ml of water, and 5 mg of phase transfer catalyst while stirring. After 15 minutes of cooling the reaction mixture in an ice bath, 2.3g of sodium borohydride (0.06 moles) was added portion-wise, and the temperature was kept below 10°C. After that, the reaction ingredients continue to remain to stir for furthermore two hours. The complexation propensity of an amine can be monitored using ¹¹B-NMR spectroscopy, and the reaction mixture is filtered under vacuum once complexation is accomplished. The filtrate is blended with 10 millilitres of 2N HCl, and the DMAB complex can be extracted with chloroform. After that, the collected extractions using chloroform get dried over anhydrous sodium sulphate, and the solvent is removed under vacuum to yield the DMAB reagent.

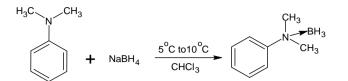
The DMAB stock solution is kept in an amber colour bottle and further confirmed by ¹¹B NMR spectra, which show chemical shift values of -4 ppm (decoupled) and -4 to -9 ppm (coupled).

The other two AB reagents (triethylamine and aniline) are prepared using the same methodology as described above and the ¹¹B NMR spectra of the synthesized AB reagents are presented as (Figs. 3-6).

¹¹B-NMR spectra and gasometer analysis were used to periodically determine the stability of the three AB reagents.

2.4 Characterization of AB Complex

The characterization of the synthesized AB reagent is necessary, and this can be done mainly with the support of the ¹¹B-NMR spectral technique, and it is necessary for studying and comprehending the AB reagents the other techniques for characterization such as GC, MS, and UV is less helpful to analyse the AB complexes. The ¹¹B- chemical shift values can be used as criteria to measure the complexation strength of the N-B dative bond. Table 1 shows that there is a minimum fluctuation in ¹¹B-chemical shift values, despite the fact that aliphatic and aromatic amines differ significantly in their basicity.



Scheme 1. Preparation of DMAB

Table 1. Typical ¹¹ B-NMR spectral values for various AB reagents [30, 31]

No.	Amine.Borane (AB) complex	¹¹ B-NMR peak value (ppm)	Nature of the signal
1	Trimethylamine.Borane	-13 coupled	Quatret
		-10 to -13 decoupled	
2	Triethylamine.Borane	-11 coupled	Quatret
		-8 to -11 decoupled	
3	Pyridine.Borane	-12 coupled	Quatret
		-9 to -12 decoupled	
4	N-ethyl-N-methyl aniline.Borane	-5 coupled	Quatret
		-5 to -9 decoupled	
5	N,N-diethylaniline.Borane	-4 coupled	Quatret
		-4 to -9 decoupled	

Further, Wang *et al* (2020) reported that the borane adducts of aniline and aminopyridines demonstrated unique ¹¹B-NMR chemical shift values, is due to paramagnetic anisotropic effects and along with hydrogen bonding [12]. The groups that are bound to the nitrogen atom of amine group in the AB reagent dictate the type and position of the ¹¹B-NMR signal in the spectra. Table 1. summarizes the type and position of the ¹¹B-NMR signal of AB reagents.

2.6 Antibacterial Activity

2.6.1 Procedure of antibacterial activity of AB complexes [32,33]

Microbes continue to be the most prevalent cause of death worldwide due to minimal or inadequate treatment. There is a pressing need at the moment for a novel class of antibacterial with an alternative method of action. The antibacterial capability of synthesized AB reagents was investigated using the following species of bacteria: Salmonella typhimurium, Escherichia coli, Pseudomonas aeruginosa, and Staphylococcus aureus. AB samples were tested at a concentration level of 100 mg per millilitre, and the plates' medium was permitted to settle down for 10 to 20 minutes at room temperature for the compound to diffuse into the agar. In order to encourage the bacterial growth, the plates were eventually incubated for 24 hours at 35°C. The disc-diffusion method was used to test the antibacterial activity. Following incubation, a distinct zone of inhibition demonstrated the antibacterial activity, which was then measured using a ruler. The outcomes are shown in Table 2.



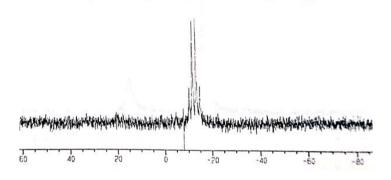


Fig. 3. ¹¹B-NMR spectra of Triethylamine. Borane

Jayakumar; Chem. Sci. Int. J., vol. 33, no. 4, pp. 45-53, 2024; Article no.CSIJ.119733

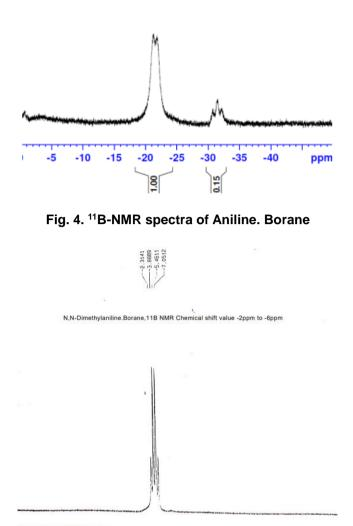


Fig. 5. ¹¹B-NMR spectra of DMAB Borane

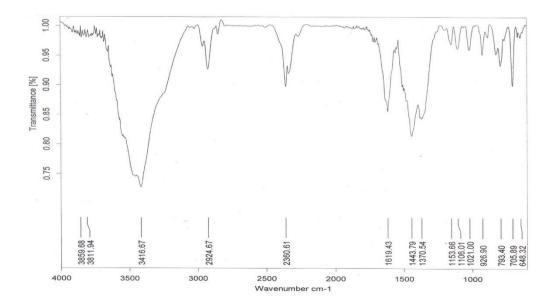


Fig. 6. IR Spectra of Aniline-Borane reagent

3. RESULTS AND DISCUSSION

3.1 Stability Studies of AB Reagents

While the much of AB complexes are widely recognised for their stability and inertness, reactive ABs are often less stable and more laborious to synthesize. ¹¹B-NMR spectrum investigations are used to examine the stability of the synthesized AB reagents.

3.1.1 Stability of DMAB Reagent

A sample of aliquot (about 1ml) is withdrawn from the stock solution, which is kept in an environment of nitrogen, and it is examined to see if any additional signals above -4 to -7 ppm are present. The DMAB reagent is stable for up to eight days, according to the results of ¹¹B-NMR spectral studies. After that, a new signal at +20 ppm is detected, which is associated with boric acid. DMAB reagent has a 7-day shelf life, after which it begins to gradually degrade into The stock solution becomes boric acid. progressively darker in blue colour over the course of seven days and the Fig. 7 demonstrates a variation in borane's molar concentration over the course of time.

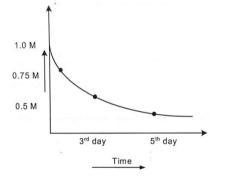


Fig. 7. Stability studies of DMAB Borane

With the assistance of the ¹¹B-NMR technique, stability inquiries of the synthesized AB reagents

demonstrate that Triethylamine.Borane is inert and stable while Aniline.Borane is reactive.

3.2 Assessment of Antibacterial Effects Using the Agar Disc Diffusion Method

Whatman No. 3 filter paper discs (diameter 6 mm) that had been sterilized were placed on the surface of a petri dish for inoculation. The three different AB reagents had been added to the Petri dishes after being independently dissolved in DMSO. In brief, each disc contained 100µl of AB reagent as the test sample, 10µg of gentamycin of the positive control, and 100µl of DMSO as the negative control. A measuring tool can be used to measure the inhibition. zone of which represented the effectiveness of antibacterial agents. The zone of inhibition illustrated in Fig. 8 and the Table 2 reveal the findings. The diameters of the inhibitory zones induced by the AB complexes were interpreted as follows: resistant (12 mm or less), intermediate (13-15 mm), and susceptible (16 mm or above), following the standard.

3.3 Evaluation of Antimicrobial Properties of AB Complexes

four known bacterial pathogens The S. typhimurium, P. aeruginosa, S. aureus, and E. coli were employed to examine the three AB compounds antibacterial properties and percentage inhibition determined using the standard approach. The results are shown in Table 2, and it was discovered that DMAB complex demonstrated a significant inhibition zone against E. coli and P. aeruginosa. The type of substituent present on AB reagents has a consequence on the degree of activity. The highest zone of inhibition was observed against S. aureus and P. aeruginosa with Aniline.Borane reagent. Triethylamine-Borane complex exhibited the largest zone of inhibition against S. typhimurium and followed by P. aeruginosa.

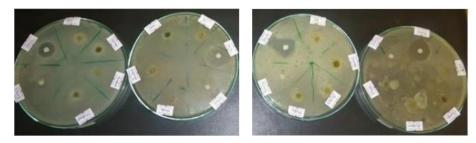


Fig. 8. Antibacterial activity of synthesized AB complexes A– S. typhimurium B– P. aeruginosa C– S. aureus D– E. coli

Jayakumar; Chem. Sci. Int. J., vol. 33, no. 4, pp. 45-53, 2024; Article no.CSIJ.119733

S. typhimurium P. aeruginosa No. AB reagent name E. coli S. aureus Triethylamine.Borane 12 14 15 1 16 2 Aniline.Borane 16 14 17 18 3 18 N,N-Dimethylaniline.Borane 21 17 22 (DMAB complex) 4 Gentamicin* 26 24 27 25 DMSO solvent** 5

Table 2. Antibacterial properties of AB reagents

The measurements are expressed in mm; *(+) ve control; **(-) ve control; No inhibition Zone; Solvent

4. CONCLUSIONS

In the past few decades, lead bioactive compounds possessing nitrogen have become appealing synthetic targets owing to their structural diversitv and biological significance. consonance with In current investigation outcomes, AB reagents will promising lead molecules be the for drug development in the future research. A great deal of work has gone into developing a new, easy-to-use method for synthesizing the AB complexes using sodium borohydride and chloroform-water system.

The in vitro evaluation of three AB reagents have demonstrated intriguing effectiveness against bacterial pathogens and DMAB complex exhibited excellent bacterial inhibition. The subsequent research project will be emphasized on the generation of substituted, pharmacologically active Aniline.Borane. reagent. The results of characterization. molecular docking, simulation, and in vivo research investigations will be presented in the near future.

DISCLAIMER (ARTIFICIAL INTELLIGENCE)

Author(s) hereby declare that NO generative AI technologies such as Large Language Models (ChatGPT, COPILOT, etc) and text-to-image generators have been used during writing or editing of manuscripts.

ACKNOWLEDGMENT

The author expresses gratitude to Management and Research Council of SVVV University, Indore, Madhya Pradesh for providing the facilities. The author sincerely thanks the Hon'ble Vice-Chancellor, Dean of Research, and Director of SVIS at SVVV University in Indore for their unwavering support and for providing the solvents, and chemicals.

COMPETING INTERESTS

Author has declared that no competing interests exist.

REFERENCES

- Reddy DO. A short chronological review on the synthesis of amine-boranes. Chemical Review and Letters. 2020;4:184-91. DOI: https://doi.org/10.22034/crl.2020.238 849.1070
- 2. Brown HC. Organic synthesis via Boranes Vol.1. Aldrich chemical company, Milwaukee. 1997.
- Meller A. Gmelin Handbook of Inorganic and Organometallic Chemistry, 4th Supplement, Vol. 3, Springer, Berlin; 1992. (ISBN: 3540936734)
- Marjorie AY, Marty BJD. and Ciuculescu-Pradines CD. Chapter 6: Amines and Amine-boranes. Series: Nanoscience and Nanotechnology; 2021. DOI:https://doi.org/10.1039/978183916362 3-00130
- 5. Burnham BS. Amine-Boranes, Encyclopedia of Metalloproteins. Editors: Kretsinger RH, Uversky VN, Permyakov EA. Springer New York; 2013.
- 6. Long LH. In A Comprehensive Treatise on inorganic and theoretical chemistry, Supplement Vol.5, Part B1, Longman, London; 1981.
- Okuda J, Mashima K, Shirase S, Mukherjee D. Chemo-selective reduction of tertiary amides to amines catalyzed by triphenylborane. Angewandte Chemie International Edition. 2016;55: 13326-31.

DOI: https://doi. org/10.1002 /anie.201605236

 Bellham P, Hill MS, Köhn KG. Stoichiometric and catalytic reactivity of tert-butylamine-borane with calcium silylamides. Organometallics. 2014;33(20): 5716-21. DOI: https://doi.org/10.1021/om5 00467b

- Ramachandran PV, Kulkarni AS, Zhao Y, Mei GJ. Amine–boranes bearing boraneincompatible functionalities: application to selective amine protection and surface functionalization. Chemical Communication. 2016;52:11885-88.
- 10. Ramachandran PV, Kulkarni AS. Openflask synthesis of amine-boranes via tandem amine-Ammonium salt equilibration-metathesis. Inorganic Chemistry. 2015;54:5618-20.
- Bailey CL, Joh AY, Hurley Z Q, Anderson C L, Singaram B. Controlled Reduction of Tertiary Amides to the Corresponding Alcohols, Aldehydes, or Amines Using Dialkylboranes and Amino borohydride Reagents. Journal of Organic Chemistry. 2016;81(9):3619-26. DOI: https:// doi.org /10.1021/acs.joc. 6b00276
- Wang X, Yang Y, Song Y, Zhao S, Qu JH. Research progress on n-heterocyclic carbene boranes. Scholars International Journal of Chemistry and Material Sciences. 2020;3(10):152-63. DOI:https://doi.org/10.36 348/sijcms.2020.V03i1 0.002
- 13. Mallory GO, Hajdu JB. Electroless plating, fundamentals and applications. noyes publications/William Andrew, Orlando, Florida; 1990.

Available:https://trove.nla.gov.au/work/645 3483

- 14. Rossin A, Peruzzini M. Ammonia-borane and amine-borane dehydrogenation mediated by complex metal hydrides. Chemical Reviews. 2016;116: 8848-72. DOI: https://doi. org/10.1021 /acs.chemrev. 6b00043
- Patni NA, Mantri SA, Kundu D. Ionic liquid promoted dehydrogenation of Amine.Boranes: A review. International Journal of Hydrogen Energy. 2021;46 (21):11761-81.
 DOI: https://doi.org/10.1016/j.ijh ydene.

DOI: https://doi.org/10.1016/j.ijh ydene. 2021.01.032

- Couturier M, Andresen BM, Dubé P, Brenek SJ, Negri JT. The use of borane– amine adducts as versatile palladium catalysed hydrogen-transfer reagents in methanol. Tetrahedron Letters. 2001;42(1):2763-66.
- Lin R, Scherschel NF, Zeller M, Hamlin SG, Snyder M, Son S, Ramachandran PV. Piercey DG. Synthesis and Energetic Characterization of Borane-Amines on

High-Nitrogen Heterocycles. ACS Omega. 2024;9:14241-48.

https://doi.org/10.1021/acsomega.3c09934

- Ramachandran PV, Kulkarni AS. Waterpromoted, safe and scalable preparation of Ammonia.Borane. International Journal of Hydrogen Energy. 2017;42(2):1451-55. DOI: https://doi.org/ 10.1016/j.ijhydene .2016. 06.231
- Ramachandran PV, Hamann HJ, Choudhary S. amine-boranes as dualpurpose reagents for direct amidation of carboxylic acids. Organic Letters. 2020;22(21):8593-97.
 DOI: https://doi.org/10.1021/acs. orglett. 0c03184
- Kelly HC, Mario B. Giusto MB, Marchelli FR. Amine-Borane Reductions in Aqueous Acid Media. Journal of American Chemical Society. 1964; 86(18): 3882-84. DOI: https://doi.org/10.1021/ja01072a063
- Hullio AA, Mastoi GM. Nicotine-Boranebased task specific ionic liquid: An alternative to Pyridine-Borane for efficient reductive Amination. Student's Journal of Chemistry. 2013;1(2):57-67.
- 22. Jayakumar SV, Ahamed MFA. Ultrasound mediated functional group reduction and chemo-selective studies by DMAB. Chemical Science Transactions. 2019;8:418-24.

DOI: https://doi.org/10.7598/cst2019.1581

- 23. Jayakumar SV, Srinivas KA, Hiriyanna SG, Pati HN. Microwave accelerated hydroboration of alkenes with N,N-Dimethylaniline-Borane. Rasayan Journal of Chemistry. 2008;1:326-30.
- 24. Jayakumar SV, Ahamed MFA. Ultrasound Mediated Hydroboration of Alkenes, Alkynes Employing: N,N-Dimethylaniline.Borane (DMAB). Der Pharma Chemica. 2018;10(3):90-93.
- 25. Jeyakumar SV, Ganesh SK. Microwave Mediated Reduction of Selected Functional Groups Employing: N,N-Dimethylaniline.borane. Orbital: Electronic Journal of Chemistry. 2014;6:56-60.
- Jayakumar SV, Saxena A, Tomar DR. Microwave Mediated Modification of Selected Limonoids with DMAB Reagent and Antibacterial Studies. Macromolecular Symposia. 2024;413:2300005-15. DOI: https://doi. org/10.1 002/masy.202300005
- 27. Moigne LL, Posenato T, Gajan D, de la Haye JL, Raynaud J, Lacôte E. Catalyst-

Free Transfer Hydrogenation from Amine-Borane Small Oligomers. Chemistry A European Journal. 2024;30(1):15-22. DOI:https://doi.org/10.1002/chem.2023001 45

- 28. Ramachandran PV, Alawaed AA. Titanium-Mediated Reduction of Carboxamides to Amines with Borane-Ammonia. Molecules. 2023;28(12):4575: 1-12. DOI:https://doi.org/10.3390/molecules2812 4575
- 29. Sigma-Aldrich, Handling Air-Sensitive Reagents, Technical Bulletin AL-134, Sigma-Aldrich.com
- Brown HC, Murray LT. Molecular Addition Compounds. 9. Effect of Structure on the Reactivities of Representative Borane-Amine Complexes in Typical Reactions Such as Hydrolysis, Hydroboration, and Reduction. Inorganic Chemistry. 1984;23 (18):2746-53.
- Jiang HW, Yu WL, Wang D, Xu PF. Photocatalyzed H₂-Acceptorless Dehydrogenative Borylation by Using Amine Borane. ACS Catalysis. 2024; 14(11):8666-75. DOI: https://doi.org/10.1021/acscatal. 4c00401
- 32. Mhaibes MR. Antimicrobial and Antioxidant activity of heterocyclic compounds derived from new Chalcones. Journal of Medicinal and Chemical Sciences. 2023;6(4):931-37. DOI: https://doi.org/10.26 655/JM CHEMSCI.2023.4.25
- Zayda GM, Abdel-Rahman HAA, El-Essawy EF. Synthesis and Antibacterial activities of different five-membered heterocyclic rings incorporated with Pyridothienopyrimidine. ACS Omega. 2020; 5:6163-68. DOI:https://dx.doi.org/10.1021/acsomega.0 c00188

Disclaimer/Publisher's Note: The statements, opinions and data contained in all publications are solely those of the individual author(s) and contributor(s) and not of the publisher and/or the editor(s). This publisher and/or the editor(s) disclaim responsibility for any injury to people or property resulting from any ideas, methods, instructions or products referred to in the content.

© Copyright (2024): Author(s). The licensee is the journal publisher. This is an Open Access article distributed under the terms of the Creative Commons Attribution License (http://creativecommons.org/licenses/by/4.0), which permits unrestricted use, distribution, and reproduction in any medium, provided the original work is properly cited.

Peer-review history: The peer review history for this paper can be accessed here: https://www.sdiarticle5.com/review-history/119733